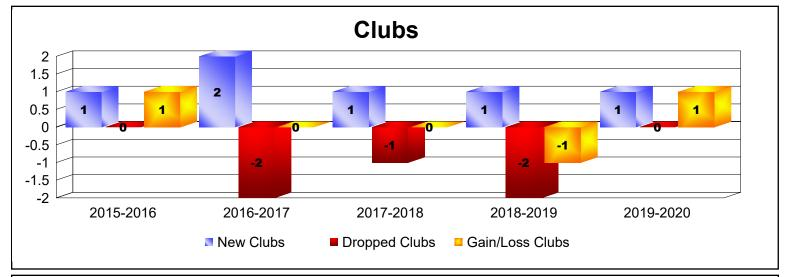
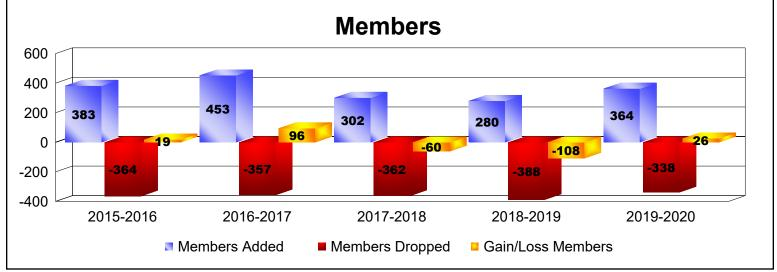
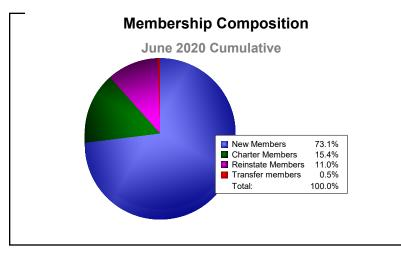
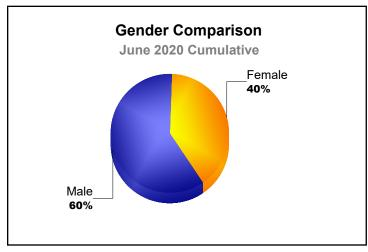
District 354 H As of June 2020 Cumulative

Year	New Clubs	Dropped Clubs	Gain/ Loss Clubs	New Members	Charter Members	Reinstate Members	Transfer Members	Total Member Added	Total Members Dropped	Gain/ Loss Members
2015-2016	1	0	1	346	32	5	0	383	-364	19
2016-2017	2	-2	0	378	62	11	2	453	-357	96
2017-2018	1	-1	0	261	30	11	0	302	-362	-60
2018-2019	1	-2	-1	226	29	23	2	280	-388	-108
2019-2020	1	0	1	266	56	40	2	364	-338	26
Average	1	-1	0	295	42	18	1	356	-362	-5









MBR0065 Page 1 of 1 7/7/2020 3:43:18AM